
# A Review of TSU's First-time Freshmen Population Fall 2014 to 2018

Prepared By:

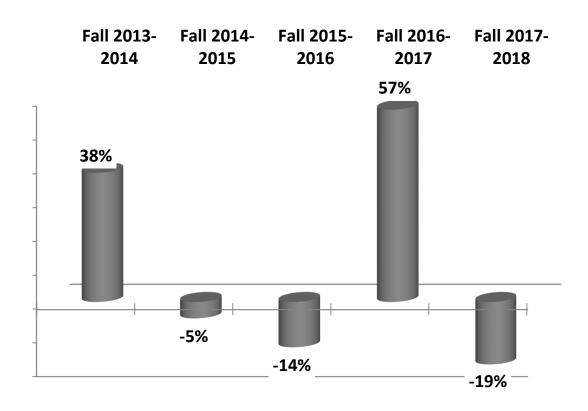




### **Total Enrollment**

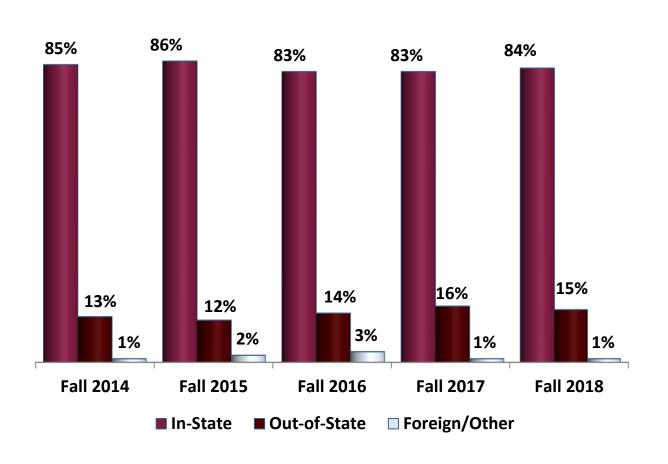


### Percent Change Over Prior Year





### **Residency Status**



Counties of In-State Students
Fall 2014 to Fall 2018
Top 5 Counties
Harris
Dallas
Tarrant
Fort Bend
Bexar

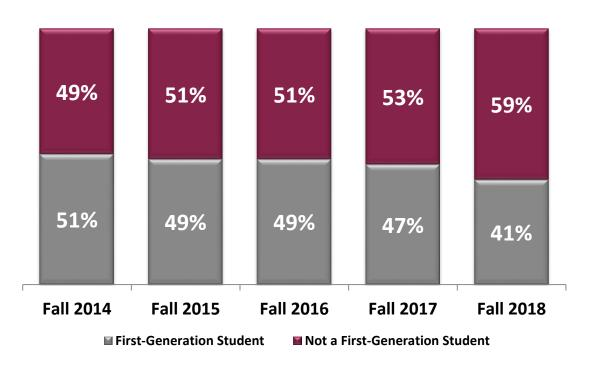
Average Age
Fall 2014 to Fall 2018
19 years old



Ethnicity		Fall 2014	Fall 2015	Fall 2016	Fall 2017	Fall 2018
White-Non-Hispanic	Count	26	44	34	10	26
	% within Semester of Enrollment	1.7%	3.0%	2.7%	0.5%	1.6%
Black African American	Count	1288	1226	1093	1721	1422
	% within Semester of Enrollment	84.1%	84.1%	86.7%	87.1%	88.5%
Hispanic or Latino	Count	125	99	66	119	87
	% within Semester of Enrollment	8.2%	6.8%	5.2%	6.0%	5.4%
Asian	Count	22	21	15	23	15
	% within Semester of Enrollment	1.4%	1.4%	1.2%	1.2%	0.9%
American Indian or Alaskan Native	Count	15	29	16	17	33
	% within Semester of Enrollment	1.0%	2.0%	1.3%	0.9%	2.1%
International	Count	43	31	32	24	21
	% within Semester of Enrollment	3%	2%	3%	1%	1%
Native Hawaiian or Pacific Islander	Count	3	2	3	0	1
	% within Semester of Enrollment	0.2%	0.1%	0.2%	0.0%	0.1%
Multi-Racial	Count	0	0	0	61	2
	% within Semester of Enrollment	0.0%	0.0%	0.0%	3.1%	0.1%
Unknown or Not Reported	Count	10	5	1	0	0
	% within Semester of Enrollment	0.7%	0.3%	0.1%	0.0%	0.0%
Total	Count	1532	1457	1260	1975	1607



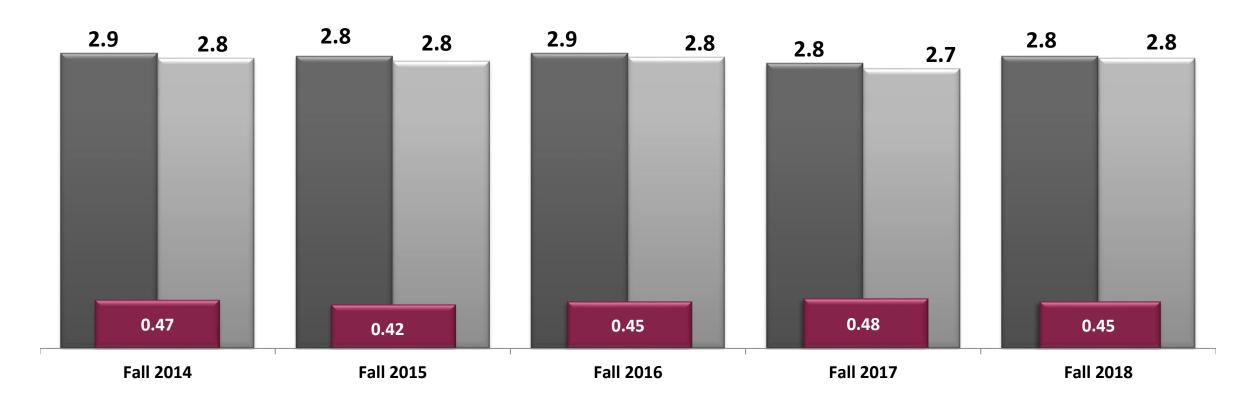
### **First-Generation Status**



### Gender 61% **59%** 59% **57%** 56% 44% 43% 41% 41% 39% Fall 2014 Fall 2015 Fall 2016 Fall 2017 Fall 2018 ■ Male ■ Female



### **High School GPA**



**■** Standard Deviation

**■** Median

**■** Mean



## **Enrollment By High School**

### **Fall 2014**

Top 10 Feeder High Schools	#	% of Population
Desoto High School	38	2.5%
James Madison HS Met/SpSci	35	2.3%
Foreign High School	32	2.1%
Sam Houston High School	28	1.8%
Mirabeau B Lamar Sr High Sch	27	1.8%
Barbara Jordan High School	23	1.5%
Marshall HS - Fort Bend	21	1.4%
North Shore High School	21	1.4%
Westbury Senior High	21	1.4%
Jack Yates High School	19	1.2%

Top 10 Feeder High Schools	#	% of Population
Foreign High School	31	2.1
Mirabeau B Lamar Sr HS	24	1.6
Jack Yates High School	23	1.6
Barbara Jordan High School	22	1.5
Dekaney High School	22	1.5
Desoto High School	22	1.5
North Shore High School	22	1.5
Lancaster E Robertson High School	21	1.4
Davis High School (Aldine)	20	1.4
Hasting HS-Alief ISD	20	1.4
North Crowley HS, Fort Worth	20	1.4



### **Enrollment By High School**

### **Fall 2016**

#### **Top 10 Feeder High Schools** % of Population Foreign High School 32 2.5 Jack Yates High School 26 2.1 **Desoto High School** 24 1.9 Manvel High School- Manvel,TX. 22 1.7 Dekaney High School 1.7 21 Westbury Senior High 1.7 21 1.3 James Madison HS Met/SpSci 17 Taylor HS - Alief ISD 17 1.3 Kashmere Senior High School 1.2 15 Mirabeau B Lamar Sr HS, Hou 15 1.2

Top 10 Feeder High Schools	# % o	f Population
Taylor HS - Alief ISD	35	1.8
Desoto High School	34	1.7
Ross Shaw Sterling HS (HOU)	33	1.7
South Oak Cliff High School	29	1.5
Duncanville High School	28	1.4
Elsik High School	25	1.3
Foreign High School	23	1.2
Jack Yates High School	23	1.2
Cedar Hill High School	22	1.1
Hightower HS	22	1.1
Thurgood Marshall HS, FBISD	22	1.1



## **Enrollment By High School**

Top 10 Feeder High Schools	# % c	f Population
Mirabeau B Lamar Sr HS, Hou	33	2.1
Desoto High School	31	1.9
Skyline High School	26	1.6
E E Worthing Sr High School	21	1.3
Jack Yates High School	19	1.2
South Oak Cliff High School	19	1.2
Foreign High School	18	1.1
North Forest High School-2017	18	1.1
David W Carter High School	16	1.0
Eisenhower High School	16	1.0



Highest Enrollment		% of	Lowest Enrollment		% of
CIP code & Major	#	Population	CIP code & Major	#	Population
<u>26010100</u>	207	13.5	<u>19010100</u>	7	.5
Biology	207	15.5	Human Services And Consumer Science	,	.5
<u>51110300</u>	149	9.7	<u>44040100</u>	7	.5
Prepharmacy	143	9.7	Public Affairs/Administration	,	.5
<u>52020100</u>	107	7.0	<u>54010100</u>	7	.5
Business Administration/Mgmt	107	7.0	History	,	.5
<u>42010100</u>	ດາ	5.4	52020900 Maritime Transportation	(	4
Psychology	82	5. <del>4</del>	Management And Security	6	.4
43010300	7.0	г о	<u>43030200</u>	_	2
Administration of Justice	76	6 5.0	Emergency Management & Homeland Sec	5	.3
<u>30999901</u>	Γ.4	2.5	<u>51220200</u>	_	2
Interdisciplinary Studies	54	3.5	Environmental Health	5	.3
<u>15120100</u>	F.3	2.5	<u>40080100</u>	2	
Computer Engineering Technology	53	3.5	Physics		.1
<u>52030100</u>	Γ.	2.5	52020500 Construction Technologies	2	
Accounting	53	3.5	Construction Technologies	2	.1
24010200	F.3	2.4	<u>15130100</u>	4	
General Studies	52	3.4	Drafting & Design Technology	1	.1
9070100	4.0	2.0	<u>51070600</u>	4	
Radio, Television & Film	46	3.0	Health Information Management	1	.1



Highest Enrollment			Lowest Enrollment	% of	
CIP code & Major	#	% of Population	CIP code & Major	#	Population
<u>26010100</u> Biology	193		15061200 Industrial Technology	6	.4
51110300 Prepharmacy	151		51220200 Environmental Health	6	.4
52020100 Business Administration/Mgmt	108	7.4	52120100  Management Information Systems	6	.4
42010100 Psychology	84	5.8	14100100 Electrical and Computer Engr	5	.3
43010300 Administration of Justice	66	4.5	54010100 History	5	.3
31050400 Sport Management	61	4.2	51070600 Health Information Management	4	.3
52030100 Accounting	58	4.0	<u>27010100</u> Mathematics	3	.2
52140100 Marketing	52		43030200 Emerg Mgmt & Homeland Sec	3	.2
15120100 Computer Engineering Technology	41		15130100 Drafting & Design Technology	1	.1
30999901 Interdisciplinary Studies	41		16090500 Spanish	1	.1
31050500 Human Performance	41	2.8	40080100 Physics	1	.1
			52020500 Construction Technologies	1	.1



Highest Enrollment		% of	Lowest Enrollment		% of
CIP code & Major	#	Population	CIP code & Major	#	Population
<u>26010100</u> Biology	170	13.5	52120100 Management Information Systems	5	.4
51110300 Prepharmacy	102	8.1	<u>23010100</u> English	4	.3
42010100 Psychology	94	7.5	Industrial Technology	2	.2
52020100 Business Administration/Mgmt	86		40080100 Physics	2	.2
43010300 Administration of Justice	69	5.5	43030200 Emerg Mgmt & Homeland Sec	2	.2
31050400 Sport Management	58	4.6	Clinical Laboratory Science	2	.2
24010200 General Studies	50		51220200 Environmental Health	2	.2
31050500 Human Performance	47	3.7	15130100 Drafting & Design Technology	1	.1
52140100 Marketing	45	3.6	Health Information Management	1	.1
<u>50090100</u> Music	36	2.9	<u>51310100</u> Dietetics	1	.1



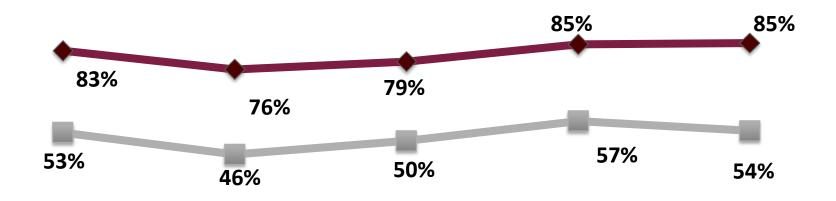
Highest Enrollment		% of	Lowest Enrollment		% of
CIP code & Major	#	Population	CIP code & Major	#	Population
<u>26010100</u> Biology	270		44040100 Public Affairs/Administration	8	.4
52020100 Business Administration/Mgmt	139		15061200 Industrial Technology	7	.4
43010300 Administration of Justice	135	6.8	51220200 Environmental Health	7	.4
42010100 Psychology	130	6.6	Management And Security	7	.4
51110300 Prepharmacy	109	5.5	51070600 Health Information Management	6	.3
31050400 Sport Management	101	5.1	Clinical Laboratory Science	6	.3
24010200 General Studies	96	4.9	40080100 Physics	2	.1
<u>51000100</u> Health	81	4.1	52120100 Management Information Systems	2	.1
<u>52140100</u> Marketing	62	3.1	Spanish	1	.1
9070100 Radio, Television & Film	57	2.9	45060100 Economics	1	.1



		i dii Z			01 5
Highest Enrollment		% of	Lowest Enrollment		% of
CIP code & Major	#	Population	CIP code & Major	#	Population
<u>26010100</u>	274	10.0	43030200 Emerg Mamt & Hemoland Sec		_
Biology	271		Emerg Mgmil & nomerand Sec	4	.2
<u>52020100</u>	120	0.1	44040100		_
Business Administration/Management	130		Public Attairs/Administration	4	.2
43010300	124	7 7	15061200		_
Administration of Justice	124		industrial lechnology	3	.2
42010100	0.0	C 0	31050100		_
Psychology	96		Human Performance	3	.2
<u>51110300</u>	94	го	51070600	_	2
Prepharmacy	94		Health information Management	3	.2
<u>52140100</u>	69	4.2	<u>51100500</u>	3	.2
Marketing	09		Clinical Laboratory Science	3	.2
<u>31050500</u>	67	4.2	40080100 Physics	ر ا	.1
Human Performance	67		Physics		.1
9070100	56	2 5	51220200	2	.1
Radio, Television & Film	50		Environmental Health		.1
<u>31050400</u>	55	2.4	52020900 Maritime Transportation	່ ,	1
Sport Management	55		Management And Security		.1
<u>30999901</u>	42	2.0	16090500 Spanish	1	
Interdisciplinary Studies	42	2.6	Spanish		.1
	· · · · · · · · · · · · · · · · · · ·	<u> </u>			<u> </u>



### **Persistence Rates**



Fall 2013-14 Fall 2014-15 Fall 2015-16 Fall 2016-17 Fall 2017-18